





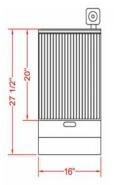


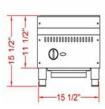
DIMENSIONS and SPECIFICATIONS

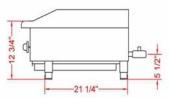
MODEL	SIZE	N.W.
18mcsgcrc1b-16	27-1/2"X16"X15-1/2"	84 lbs.
18mcsgcrc5b-60	27-1/2"X60"X15-1/2"	291 lbs.
18mcsgcrc6b-72	27-1/2"X72"X15-1/2"	342 lbs.

SPEC DRAWING:

18mcsgcrc1b-16







STAINLESS STEEL

Lpg gas countertop griddle

MATERIAL:

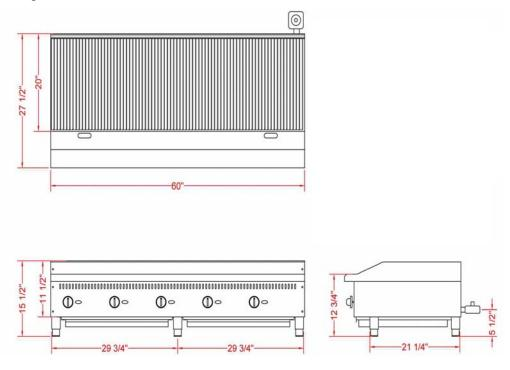
16GA.430S/S construction Stainless steel "U" shape burner Heavy duty cast iron top grates provide attractive char-broiler markings Large independent 1each control knob with rubber grip 430S/S bottom mounted waste tray Stainless steel legs have adjustable non-skid feet

MECHANICAL:

Control knobs with rubber grip 40,000 BTU per burner Grate sections are reversible and remove easily for cleaning Top grates can be used in flat or sloped position 430S/S bottom mounted waste tray Standby pilots for instant ignition 3/4" diameter gas inlet pipe Field convertible to natural gas or liquid propane

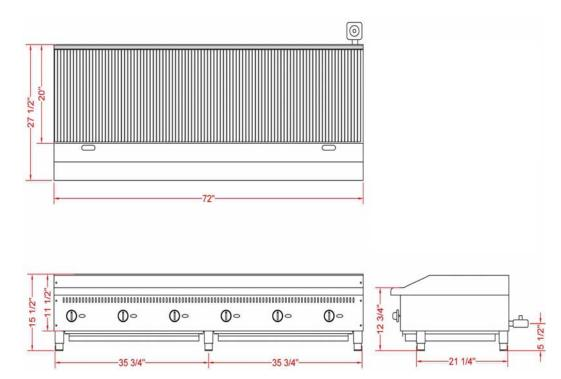
Wooden crate and carton box packing

18mcsgcrc5b-60



18mcsgcrc6b-72

MASTER



HE

Distributed by masterchefpr.com Tel: 787 788-2264 / 787 788-2269 / 787 275-1643